






### **S8MC STANDARD RECTIFIER**



#### **Features**

- Ideally Suited for Automatic Assembly
- Low Forward Voltage Drop
- Low Power Loss
- Plastic Case Material has UL Flammability Classification Rating 94V-0
- Terminals finish: 100% Pure Tin
- This is a Halogen Free Device
- All SMC parts are traceable to the wafer lot
- Additional testing can be offered upon request

### **Circuit Diagram**



### **Mechanical Data**

- Case: SMC Molded Plastic
- Terminals: Solder Plated , Solderable Per MIL-STD
   Mathed 1999

750 ,Method 2026

- Polarity: Cathode Band or Cathode Notch
- Weight: 0.21 grams

### Maximum Ratings and Electrical Characteristics @TA=25°C unless otherwise specified

Single Phase, half wave, 60Hz, resistive or inductive load. For capacitive load, derate current by 20%.

Characteristic	Symbol	S8MC	Units
Maximum Peak Repetitive Reverse Voltage Maximum DC Blocking Voltage	V <sub>RRM</sub> V <sub>R</sub>	1000	V
Maximum RMS Voltage	V <sub>RMS</sub>	700	
Maximum Average Forward Rectified Current 0.375"(9.5mm) Lead Length @T <sub>L</sub> = 75°C	I(AV)	8.0	А
Non-Repetitive Peak Forward Surge Current 8.3ms Single half sine-wave superimposed on rated load (JEDEC Method)	I <sub>FSM</sub>	210	А
Maximum Instantaneous Forward Voltage @I <sub>F</sub> = 8.0A	V <sub>F</sub>	0.985	V
Maximum DC Reverse Current @T <sub>A</sub> = 25°C At Rated DC Blocking Voltage @T <sub>A</sub> = 125°C	I <sub>R</sub>	10 250	uA
Typical Junction Capacitance (Note 1)	Cj	48	pF
Typical Thermal Resistance (Note 2)	R <sub>0</sub> JA	44	°C/W
Operating Storage Temperature Range	T <sub>STG</sub>	-55 to +150	°C
Operating Junction Temperature	TJ	-55 to +150	°C

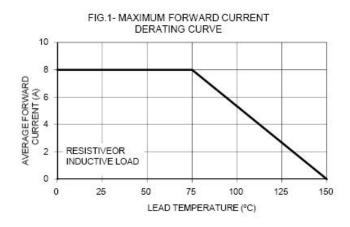
Note: 1. Measured at 1.0 MHz and applied reverse voltage of 4.0V D.C.

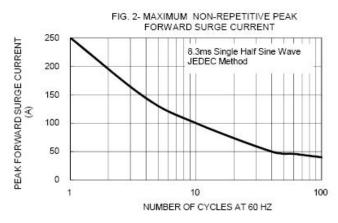
2. Mount on Cu pad size 16mm x 16mm on PCB.

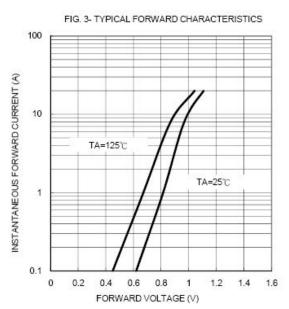


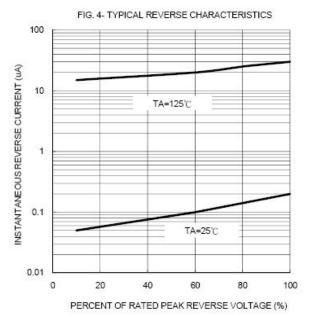


### **Ratings and Characteristics Curves**









<sup>•</sup> China - Germany - Korea - Singapore - United States •

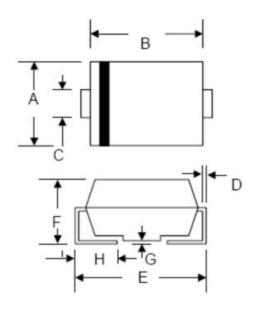
<sup>•</sup> http://www.smc-diodes.com - sales@ smc-diodes.com •







# **Mechanical Dimensions SMC**



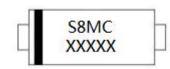
CVMPOL	Millimeters		Inches	
SYMBOL	Min.	Max.	Min.	Max.
А	5.59	6.22	0.220	0.245
В	6.60	7.11	0.260	0.280
С	2.90	3.20	0.114	0.126
D	0.152	0.305	0.006	0.012
Е	7.75	8.25	0.305	0.325
F	2.00	2.95	0.079	0.116
G	-	0.203	-	0.008
Н	0.76	1.52	0.030	0.060

# **Ordering Information**

Device	Package	Shipping
S8MC	SMC (Pb-Free)	3000pcs / reel
S8MCTR	SMC (Pb-Free)	3000pcs / reel

For information on tape and reel specifications, including part orientation and tape sizes, please refer to our tape and reel packaging specification.

# **Marking Diagram**



Where XXXXX is YYWWL

 S8MC
 = Part Name

 YY
 = Year

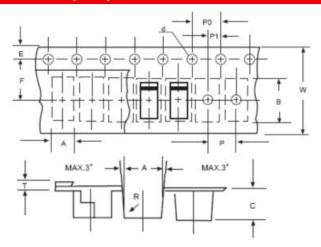
 WW
 = Week

 L
 = Lot Number

Cautions: Molding resin

Epoxy resin UL:94V-0

# **Carrier Tape Specification SMC**



SYMBOL	Millimeters		
STWIDUL	Min.	Max.	
Α	5.90	6.10	
В	8.20	8.40	
С	2.40	2.60	
d	1.40	1.60	
E	1.40	1.60	
F	7.60	7.70	
Р	7.90	8.10	
P0	3.90	4.10	
P1	3.90	4.10	
Т	-	0.600	
W	15.80	16.20	

- China Germany Korea Singapore United States
  - http://www.smc-diodes.com sales@ smc-diodes.com •







#### DISCLAIMER:

- 1- The information given herein, including the specifications and dimensions, is subject to change without prior notice to improve product characteristics. Before ordering, purchasers are advised to contact the SMC Diode Solutions sales department for the latest version of the datasheet(s).
- 2- In cases where extremely high reliability is required (such as use in nuclear power control, aerospace and aviation, traffic equipment, medical equipment, and safety equipment), safety should be ensured by using semiconductor devices that feature assured safety or by means of users' fail-safe precautions or other arrangement.
- 3- In no event shall SMC Diode Solutions be liable for any damages that may result from an accident or any other cause during operation of the user's units according to the datasheet(s). SMC Diode Solution assumes no responsibility for any intellectual property claims or any other problems that may result from applications of information, products or circuits described in the datasheets.
- 4- In no event shall SMC Diode Solutions be liable for any failure in a semiconductor device or any secondary damage resulting from use at a value exceeding the absolute maximum rating.
- 5- No license is granted by the datasheet(s) under any patents or other rights of any third party or SMC Diode Solutions.
- 6- The datasheet(s) may not be reproduced or duplicated, in any form, in whole or part, without the expressed written permission of SMC Diode Solutions.
- 7- The products (technologies) described in the datasheet(s) are not to be provided to any party whose purpose in their application will hinder maintenance of international peace and safety nor are they to be applied to that purpose by their direct purchasers or any third party. When exporting these products (technologies), the necessary procedures are to be taken in accordance with related laws and regulations..